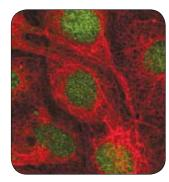



IHC analysis of paraffin-embedded human colon carcinoma using Axin1 (C95H11) Rabbit mAb #2074.

Antibodies for the study of Wht/B-Catenin Signaling

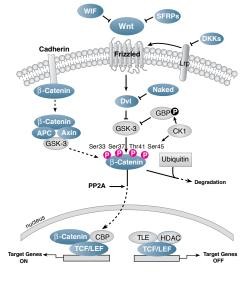
Unparalleled product quality, validation and technical support.

- **::** Cell Signaling Technology's innovative antibodies offer unsurpassed sensitivity, specificity, reproducibility and performance.
- **::** Extensive in-house validation means that optimization is not left up to you, the user.
- **::** Technical support provided by the same scientists who produce and validate the antibodies this translates into a thorough, fast and accurate response.











3-Catenin (6B3) Rabbit mAb #9582

Phospho-β-Catenin (Ser33/37) Antibody #2009

Non-phosphoβ-Catenin (Ser33/37/Thr41) Antibody #4270

IgG Heavy Chair